






Schweizerische Eidgenossenschaft Confédération suisse Confederazione Svizzera Confederaziun svizra


> Direktion für Entwicklung und Zusammenarbeit DEZA Direction du développement et de la coopération DDC Direzione dello sviluppo e della cooperazione DSC Direcziun da svilup e da cooperaziun DSC


WASH School Lessons - Module A


Introduction to Water and Health

Water cycle Personal water use Disease transmission routes Disease transmission barriers Dirty household and clean household













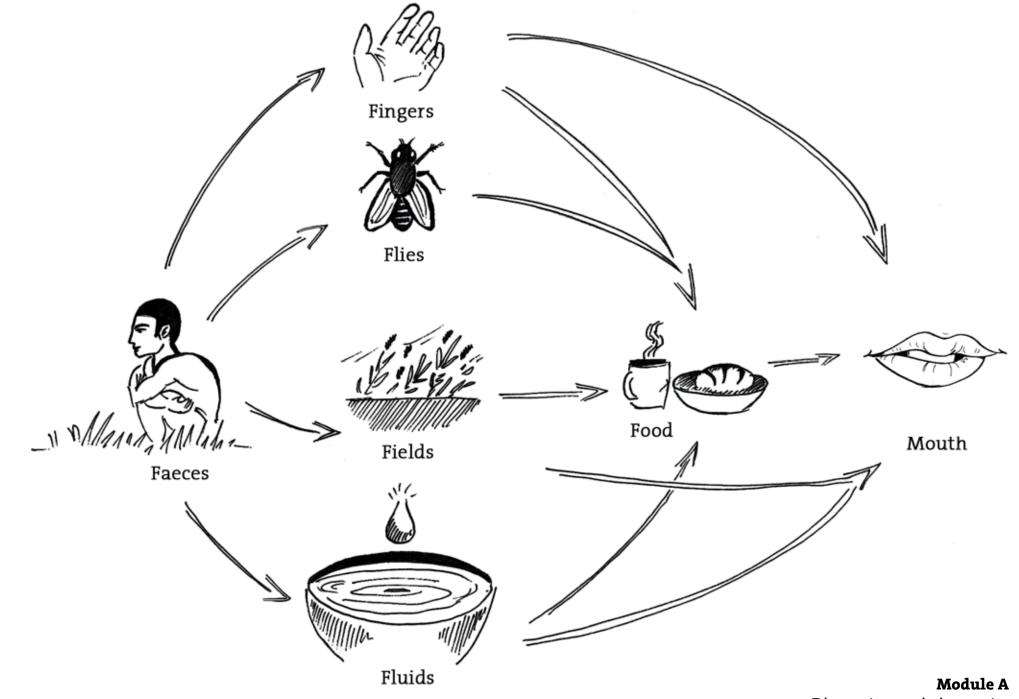
Module A Personal water use











Disease transmission routes



Module A Disease transmission routes

WASH School Lessons



Module A Disease transmission routes

WASH School Lessons



Module A Disease transmission routes

WASH School Lessons



WASH School Lessons

WASH School

Lessons



Module A Disease transmission routes

WASH School Lessons



Module A Disease transmission routes



Module A Disease transmission routes

Module A

Disease transmission routes

WASH School Lessons





Module A Disease transmission routes

WASH School Lessons



Module A Disease transmission routes **Module A** Disease transmission routes

WASH School Lessons





WASH School Lessons



Module A Disease transmission routes

WASH School Lessons



Module A Disease transmission routes **Module A** Disease transmission routes

WASH School Lessons





WASH School Lessons



Module A Disease transmission routes

WASH School Lessons



Module A Disease transmission routes **Module A** Disease transmission routes

WASH School Lessons



WASH School Lessons

WASH School

Lessons





Module A Disease transmission routes

WASH School Lessons



Module A Disease transmission routes **Module A** Disease transmission routes



WASH School Lessons





Module A Disease transmission routes

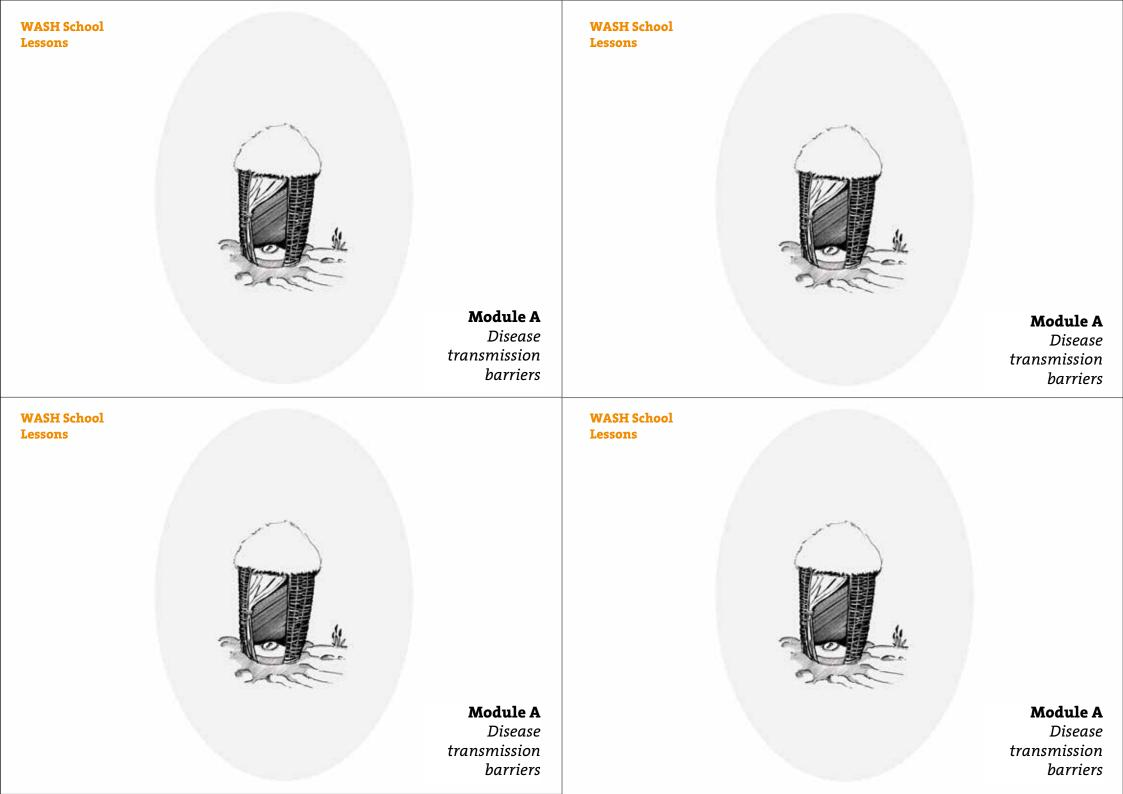
WASH School Lessons



Module A Disease transmission routes **Module A** Disease transmission routes

WASH School Lessons







Module A Disease transmission barriers

WASH School Lessons



Module A Disease transmission barriers WASH School Lessons

WASH School

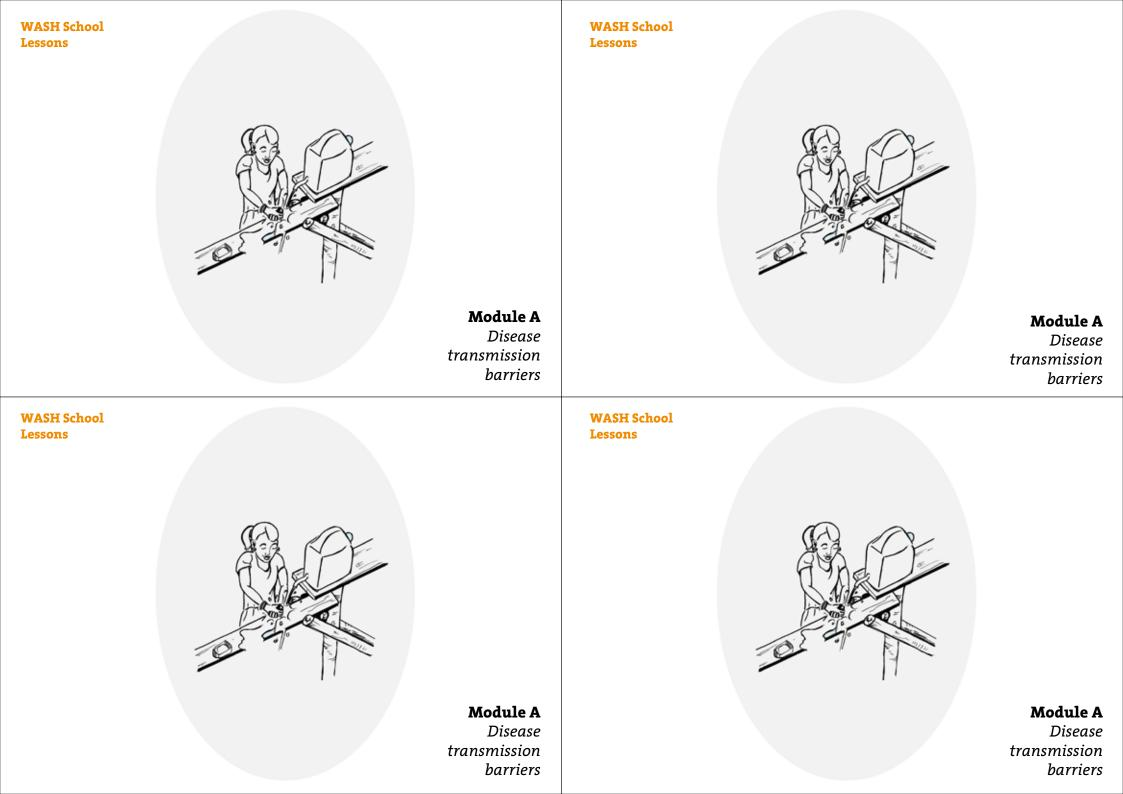
Lessons



Module A Disease transmission barriers




Module A Disease transmission barriers





Module A Disease transmission barriers


WASH School Lessons



Module A Disease transmission barriers WASH School Lessons

WASH School

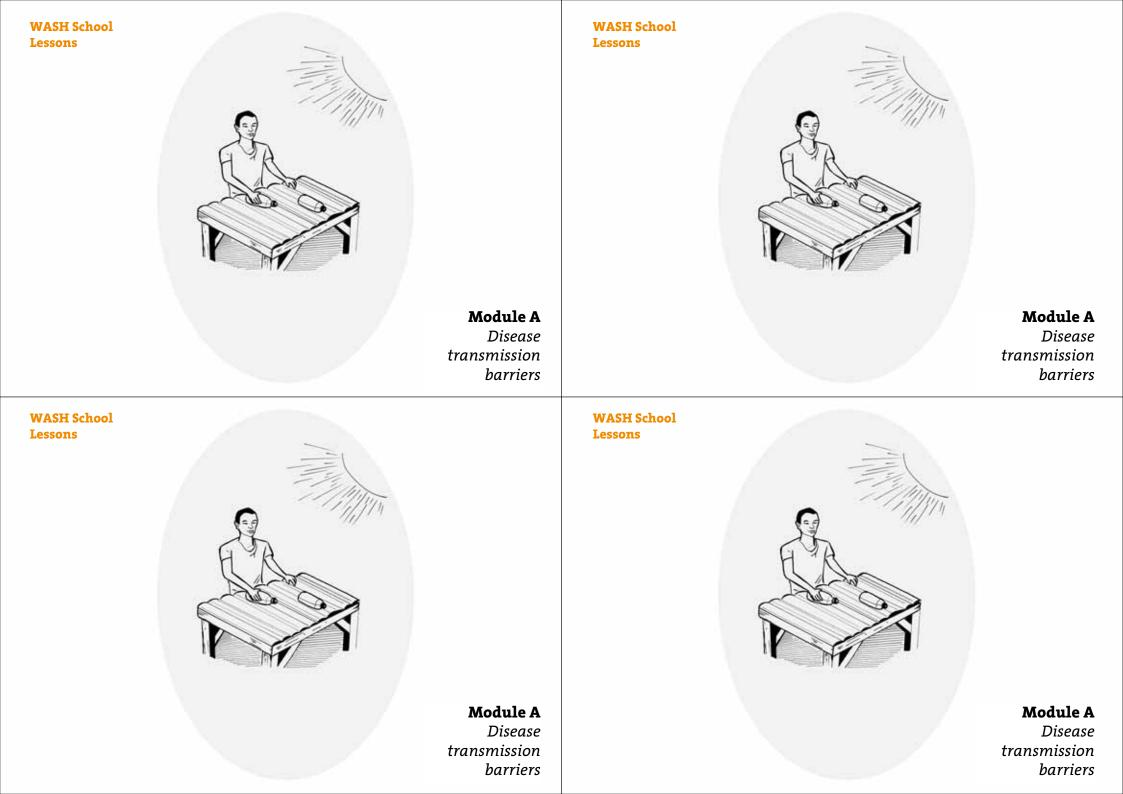
Lessons

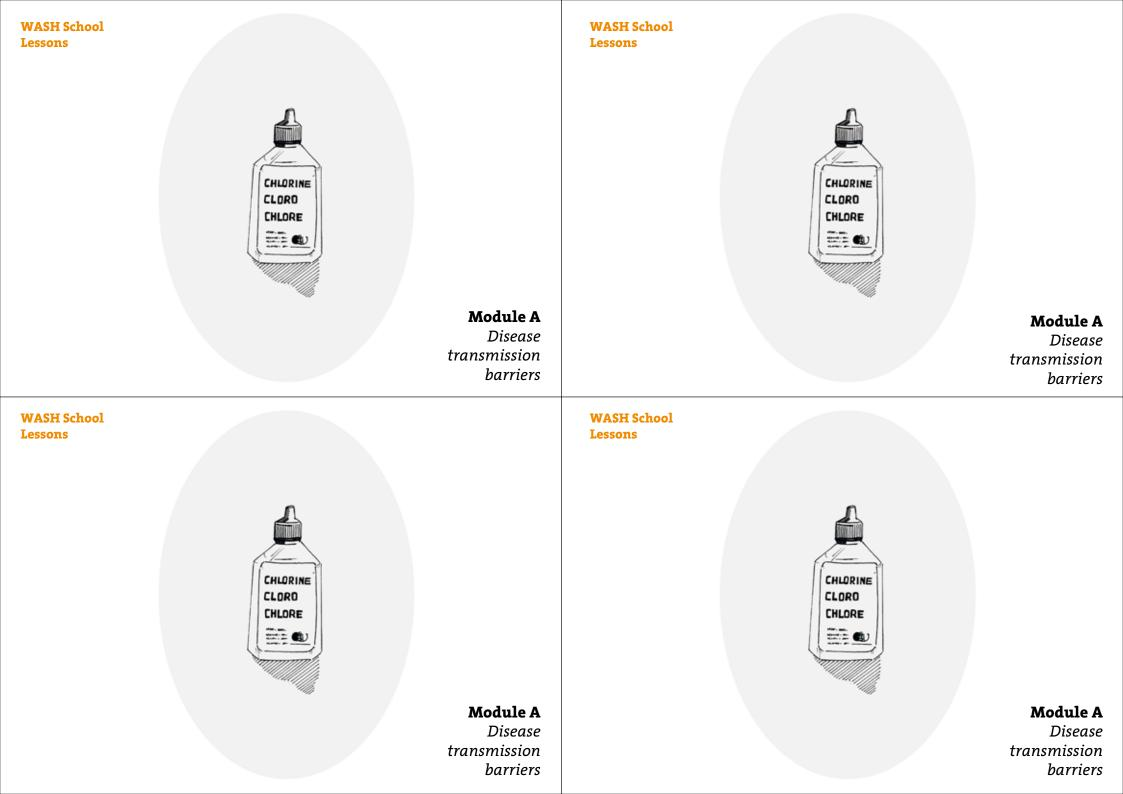



Module A Disease transmission barriers

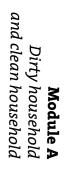
Module A Disease transmission barriers


WASH School Lessons		WASH School Lessons	
	Module A Disease transmission barriers		Module A Disease transmission barriers
WASH School Lessons		WASH School Lessons	
	Module A Disease transmission barriers		Module A Disease transmission barriers













WASH School Lessons - Module B


Introduction to Water Contamination


A look into water Water sources Water contamination Water recontamination














Water sources

















Module B Water contamination



















Module B Water contamination



Module B Water contamination



Module B Water recontamination












Module B Water recontamination














<u>WASH School Lessons - Module C</u> Introduction to Water Treatment Solar Water Disinfection

Chlorination

Water treatment Solar Water Disinfection Chlorination







Water treatment




Module C Water treatment



Module C Water treatment/ Solar Water Disinfection



Module C Water treatment/ Solar Water Disinfection



Module C Water treatment/ Solar Water Disinfection



Module C Water treatment/ Solar Water Disinfection



Module C Water treatment/ Chlorination

WASH School Lessons



Water treatment/ Chlorination

WASH School Lessons



Module C Water treatment/ Chlorination



Module C Water treatment/ Chlorination

WASH School Lessons - Module D Introduction to Hygiene

Clean hands

WASH School Lessons







Module D Clean hands



Module D Clean hands




Module D Clean hands

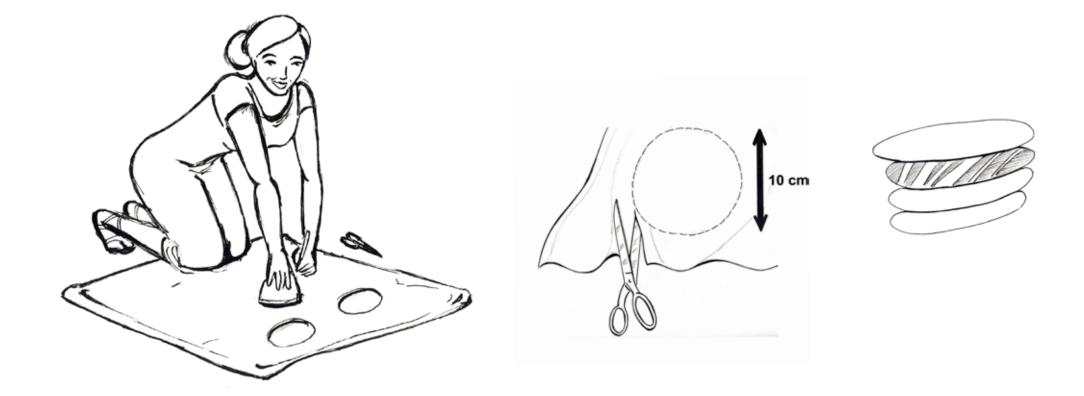


Explain how to make a reusable pad

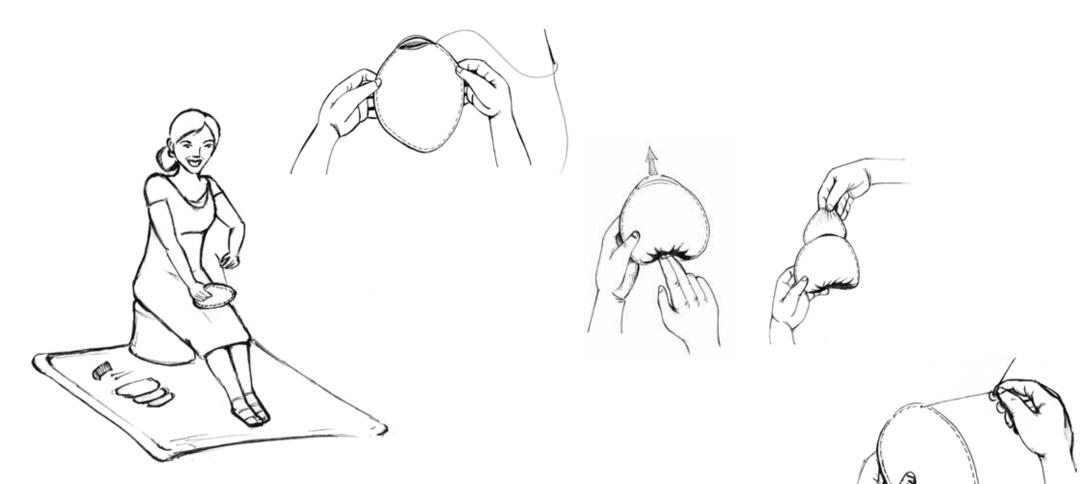
WASH Girls



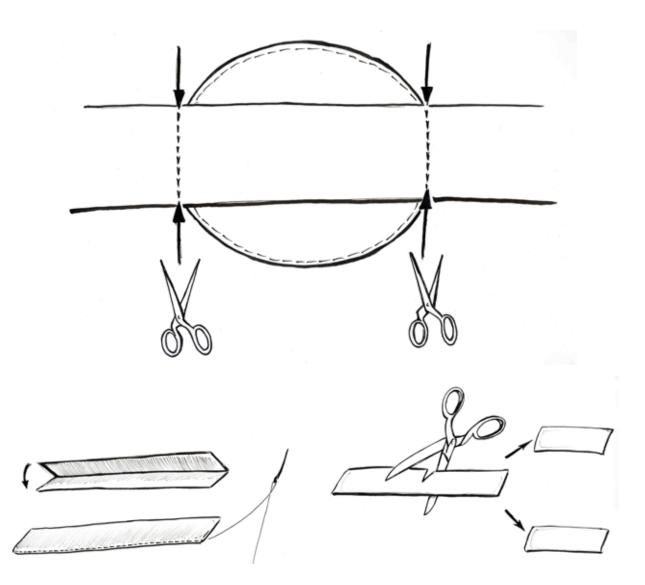
Equipment



1. Draw around a plate or pan. Cut out three (3) circles of cotton and one (1) circle of plastic. Place the plastic between the cotton sheets.



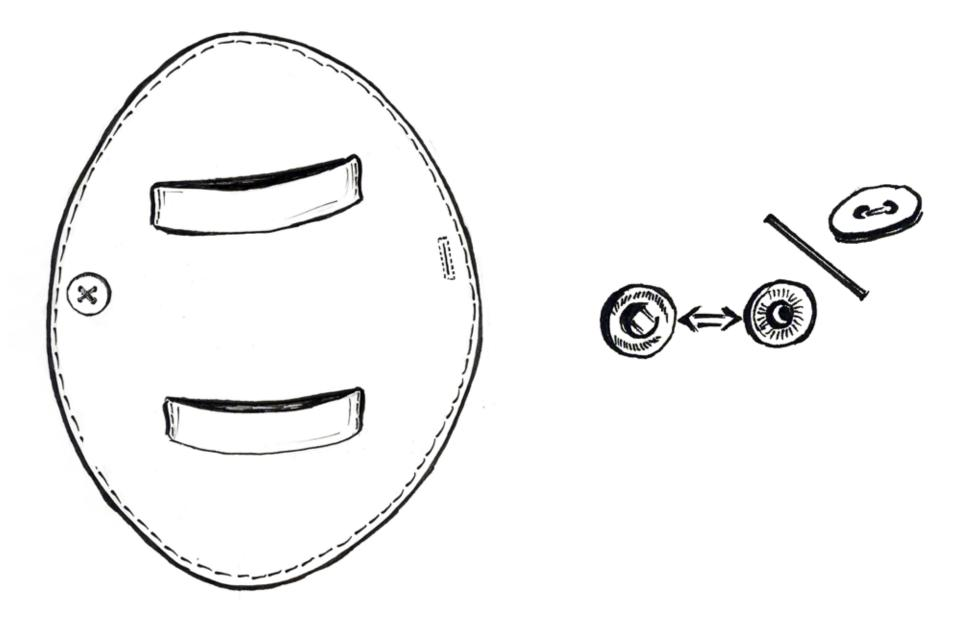
2. Sew the circles of cotton and plastic together, leaving a small hole
 3. Turn it inside out
 4. Sew around the whole circle again, sealing the hole.



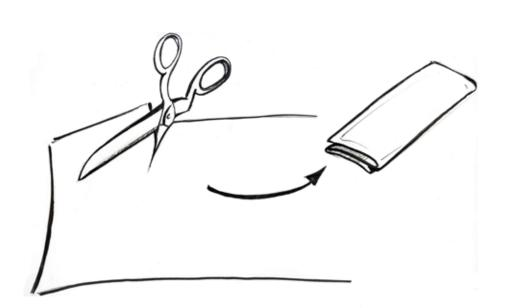
5. Measure and cut out the straps. They should be as long as the pad and about 2 fingerbreadths wide


6. Fold the straps in half and sew along the edge, then turn it inside out. Cut it in half.

WASH Girls



7. Attach straps and poppers or buttons. Putting the straps farther apart will reduce the risk of getting blood on them.





8. Cut a strip of absorbent material. The strip should be three times the width of the straps and almost as long as the support tissue. Fold it twice.
9. Insert the absorbent material under the straps. Your pad is ready!

WASH Girls



7. Wash and dry your pads.